







**Easy to Install** 

Size Overall - W: 44" - D: 37" - H:88"

Inside - W: 36" - D: 36" - H: 80"



eve



# Kubebooth Technical Data Sheet - KSelf*i*

Weight

Glass

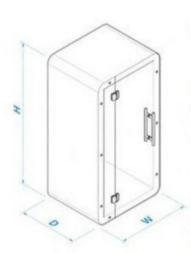
800 lbs/362 kg

10mm clear tempered Ceramic painted borders

Door - H: 88" x W: 32"

Rear Panel - H: 88" x W: 44"

Front Side Panel - H: 88" x W: 12"



Power Cord 10ft cord 120V/15Amp

#### Wall Construction Galvanized steel frames Sound insulation in all cavities

### Finishes

D-pull handle TFL surface CARB certified (zero/low formaldehyde emissions) Aluminum hardware painted **Carpet** Shaw Commercial Philadelphia Ayers Hall II or equal Solution dyed polypropylene 28 oz, 10

gauge GreenGuard certified GLP8472 <450 NBS smoke

### **Floor Ceiling**

Substructure rated MDF on unitized steel base

### Moveable

#### Acoustics

NIC rating of 36 dB certified Noise cancellation technology

### Air Exchange

100 air exchanges per hour

### Data Center

UL approved

1 USB A port, 1 USB C port 2 Simplex outlets Motion detector (controls light & fan)

### Reversible Door

Fully interchangeable left or right opening

#### Worktop

White or black laminate wood worktop W: 20" x L: 12" Installed at an optimum height of 40"

### Felt

Interior sound absorption panels 60% recyclable

### Options

Seismic bracing One touch LCD control panel LCD TV mount bracing White glass board - W: 34" x L: 30" Personalized company branding Ethernet ports Bluetooth speaker Frosted film glass External fire extinguisher unit Occupancy lights



### **Plug & Play**


Mobility Kit Includes casters with fasteners

### Light

12V LED light bar with magnet 570mm/pcs super light bar, 3500K, 12VDC

#### Sprinkler

Pre-engineered knockout hole for 3rd party sprinkler installation



\*Air Flow Diagram

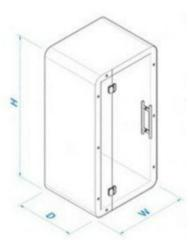
f in 🖸 ▶ | www.kubebooth.com | +1 (855) 916-5997, +1 (647) 932-3997 | 40 Penn Drive, Toronto, Ontario, M9L 2A9







# **Kubebooth Technical** Data Sheet - KSelfi Plus



#### Wall Construction Galvanized steel frames Sound insulation in all cavities

### Finishes

D-pull handle TFL surface CARB certified (zero/low formaldehyde emissions) Aluminum hardware painted

#### Carpet

Shaw Commercial Philadelphia Ayers Hall II or equal Solution dyed polypropylene 28 oz, 10 gauge GreenGuard certified GLP8472 <450 NBS smoke

#### **Floor Ceiling**

Substructure rated MDF on unitized steel base

### **Easy to Install**

Size Overall - W: 56" - D: 48" - H: 88" Inside - W: 48" - D: 47" - H: 80"

Weight 1000 lbs/453 kg

#### Glass

10mm clear tempered Ceramic painted borders Door - H: 88" x W: 32" Front Side Panels - H: 88" x W: 12"

### **Moveable**

Acoustics NIC rating of 36 dB certified Noise cancellation technology

**Air Exchange** 100 complete air changes per hour

Data Center UL approved

1 USB A port, 1 USB C port 2 Simplex outlets

Motion detector (controls light & fan)

### **Reversible Door**

Fully interchangeable left or right opening

Felt Interior sound absorption panels 60% recyclable

#### Options

Seismic bracing One touch LCD control panel LCD

TV mount bracing


White glassboard - W: 34" x L: 30"

Personalized company branding

Ethernet ports

Bluetooth speaker

Frosted film glass External fire extinguisher unit Occupancy lights



\*Air Flow Diagram



Includes casters with fasteners Light

**Plug & Play** 

Mobility Kit

12V LED light bar with magnet 570mm/pcs super light bar, 3500K, 12VDC

Sprinkler Pre-engineered knockout hole installation 3rd party sprinkler

Power Cord 10ft cord 120V/15Amp

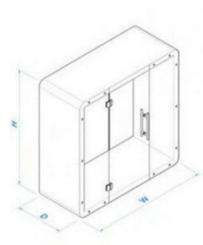






# Kubebooth Technical Data Sheet - Kme





### Easy to Install

Size Overall - W: 88" - D: 37" - H:Acoustics 88" Inside - W: 80" - D: 36" - H:NIC rating of 36 dB certified 80" Noise cancellation technology

Moveable

**Air Exchange** 

**Data Center** 

UL approved

Motion detector (controls light & fan)

100 complete air changes per hour

1 USB A port, 1 USB C port 2 Simplex outlets

### Weight

1200 lbs/544 kg

Glass 10mm clear tempered Ceramic painted borders Door - H: 88" x W: 36" Rear Panel - H: 88" x W: 44" Front Side Panels - H: 88" x W: 26"

### Reversible Door

Fully interchangeable left or right opening Floor Ceiling Substructure-rated MDF on unitized steel base.

#### Felt

Interior sound absorption panels 60% recyclable

### Options

Seismic bracing One touch LCD control panel LCD TV mount bracing White glass board - W: 34" x L: 30" Personalized company branding Ethernet ports Bluetooth speaker Frosted film glass External fire extinguisher unit Occupancy lights

### **Plug & Play**

Mobility Kit Includes casters with fasteners

#### Light

12V LED light bar with magnet 570mm/pcs super light bar, 3500K, 12VDC

#### Sprinkler

Pre-engineered knockout hole for 3rd party sprinkler installation

Power Cord 10ft cord 120V/15Amp

### Wall Construction Galvanized steel frames

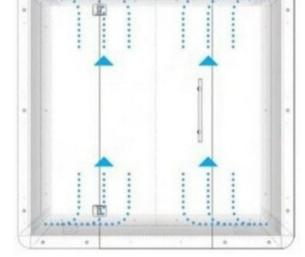
Sound insulation in all cavities

#### Finishes

D-pull handle TFL surface CARB certified (zero/low formaldehyde emissions) Aluminum hardware painted

### Carpet

Shaw Commercial Philadelphia Ayers Hall II or equal Solution dyed polypropylene 28 oz, 10 gauge GreenGuard certified GLP8472 <450 NBS smoke











# **Kubebooth Technical** Data Sheet - Kme Plus



Wall Construction Galvanized steel frames Sound insulation in all cavities

#### **Finishes**

D-pull handle TFL surface CARB certified (zero/low formaldehyde emissions) Aluminum hardware painted

#### Carpet

Shaw Commercial Philadelphia Ayers Hall II or equal Solution dyed polypropylene 28 oz, 10 gauge GreenGuard certified GLP8472 <450 NBS smoke

## **Easy to Install**

Size Overall - W: 88" - D: 48" - H:Acoustics 88" Inside - W: 80" - D: 47" - H:NIC rating of 36 dB certified 80" Noise cancellation technology

### Weight

1525 lbs/692 kg

#### Glass

10mm clear tempered Ceramic painted borders Door - H: 88" x W: 36" Rear Panel - H: 88" x W: 44" Front Side Panels - H: 88" x W: 26"

### Moveable

**Air Exchange** 100 complete air changes per hour

### Data Center

UL approved 1 USB A port, 1 USB C port 2 Simplex outlets Motion detector (controls light & fan)

### **Plug & Play**

Mobility Kit Includes casters with fasteners

### Light

12V LED light bar with magnet 570mm/pcs super light bar, 3500K, 12VDC

#### Sprinkler

Pre-engineered knockout hole for 3rd party sprinkler installation

Power Cord 10ft cord 120V/15Amp

### **Reversible Door**

Fully interchangeable left or right opening

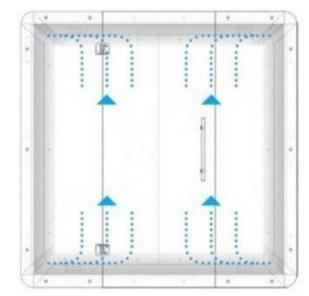
**Floor Ceiling** Substructure-rated MDF on unitized steel base.

### Felt

Interior sound absorption panels 60% recyclable

### Options

Seismic bracing One touch LCD control panel LCD TV mount bracing White glass board - W: 34" x L: 30" Personalized company branding Ethernet ports Bluetooth speaker Frosted film glass External fire extinguisher unit Occupancy lights



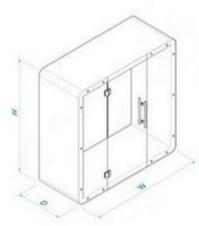






# Kubebooth Technical Data Sheet - Kwe

### Extendable



Wall Construction Galvanized steel frames Sound insulation in all cavities

#### Finishes

D-pull handle TFL surface CARB certified (zero/low formaldehyde emissions) Aluminum hardware painted

#### Carpet

Shaw Commercial Philadelphia Ayers Hall II or equal Solution dyed polypropylene 28 oz, 10 gauge GreenGuard certified GLP8472 <450 NBS smoke

#### **Floor Ceiling**

Substructure-rated MDF on unitized steel base.

### **Easy to Install**

**Size** Overall - W: 88" - D: 37" - H: 88" Inside - W: 80" - D: 36" - H: 80"

Weight 1200 lbs/544 kg

### Glass

10mm clear tempered Ceramic painted borders Door - H: 88" x W: 36" Rear Panels - H: 88" x W: 44" Front Side Panels - H: 88" x W: 26"

### **Reversible Door**

Fully interchangeable left or right opening

#### Worktop

White or Black laminate wood worktop D shape L: 24" x W:24" Installed at an optimum height of 28"

#### Felt

Interior sound absorption panels 60% recyclable

#### Options

Seismic bracing One touch LCD control panel LCD TV mount bracing White glass board - W: 34" x L: 30" Personalized company branding Ethernet ports Bluetooth speaker Frosted film glass External fire extinguisher unit Smart lock Occupancy lights



### Moveable

Acoustics NIC rating of 36 dB certified Noise cancellation technology

Air Exchange 100 complete air changes per hour

### Data Center

UL approved 1 USB A port, 1 USB C port 2 Simplex outlets Motion detector (controls light & fan)

### **Plug & Play**

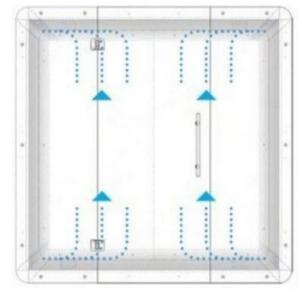
Mobility Kit Includes casters with fasteners

### Light

12V LED light bar with magnet 570mm/pcs super light bar, 3500K, 12VDC

#### Sprinkler

Pre-engineered knockout hole for 3rd party sprinkler installation Power Cord 10ft cord 120V/15Amp









# **Kubebooth Technical Data Sheet - Kwe Plus**

### **Extendable**

### **Easy to Install** Size Overall - W: 88" - D: 48" - H: 88" Inside - W: 80" - D: 47" - H: 80" Weight

1525 lbs/ 692 kg

Glass 10mm clear tempered Ceramic painted borders Door - H: 88" x W: 36" Rear Panels - H: 88" x W: 44" Front Side Panels - H: 88" x W: 26"

## Moveable

Acoustics NIC rating of 36 dB certified Noise cancellation technology

Air Exchange 100 complete air changes per hour

Data Center UL approved 1 USB A port, 1 USB C port 2 Simplex outlets Motion detector (controls light & fan)

**Reversible Door** 

Fully interchangeable left or right opening

### Worktop

White or Black laminate wood worktop D shape L: 31" x W:24" Installed at an optimum height of 28"

#### Felt

Interior sound absorption panels 60% recyclable

### Options

Seismic bracing One touch LCD control panel LCD TV mount bracing White glass board - W. 34" x L: 30" Personalized company branding Ethernet ports Bluetooth speaker Frosted film glass External fire extinguisher unit Smart lock Occupancy lights



## **Plug & Play**

Mobility Kit Includes casters with fasteners

### Light

12V LED light bar with magnet 570mm/pcs super light bar, 3500K, 12VDC

### Sprinkler

Pre-engineered knockout hole for 3rd party sprinkler installation **Power Cord** 10ft cord 120V/15Amp

Wall Construction Galvanized steel frames Sound insulation in all cavities

### **Finishes**

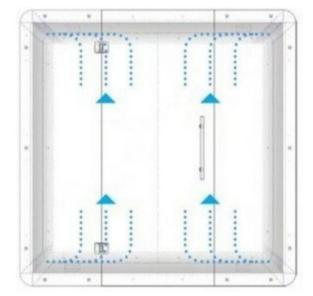
D-pull handle TFL surface CARB certified (zero/low formaldehyde emissions) Aluminum hardware painted

### Carpet

Shaw Commercial Philadelphia Ayers Hall II or equal Solution dyed polypropylene 28 oz, 10 gauge GreenGuard certified GLP8472 <450 NBS smoke

### Floor Ceiling

Substructure-rated MDF on unitized steel base.











# **Kubebooth Technical** Data Sheet - Kteam 4

### **Extendable**

### Easy to Install

Size Overall - W: 88" - D: 73" - H:Acoustics 88" Inside - W: 80" - D: 72" - H:NIC rating of 36 dB certified 80" Noise cancellation technology

## Weight

1800 lbs/816 kg

### Glass

10mm clear tempered Ceramic painted borders Door - H: 88" x W: 36" Rear Panels - H: 88" x W: 44" Front Side Panels - H: 88" x W: 26" 2 Simplex Outlets

### **Data Center**

Air Exchange

UL approved 1 USB A port, 1 USB C port

Motion detector (controls light & fan)

100 complete air changes per hour

### **Reversible Door**

Fully interchangeable left or right opening

### Worktop

White or Black laminate wood worktop D Shape L: 45" x W: 24" Installed at an optimum height of 28" Felt

Interior sound absorption panels 60% recyclable

### Options

Seismic bracing One touch LCD control panel LCD TV mount bracing White glass board - W: 34" x L: 30" Personalized company branding Ethernet ports Bluetooth speaker Frosted film glass External fire extinguisher unit Smart lock Occupancy lights



### Moveable

Mobility Kit Includes casters with fasteners

**Plug & Play** 

Light 12V LED light bar with magnet 570mm/pcs super light bar, 3500K, 12VDC

### Sprinkler

Pre-engineered knockout hole for 3rd party sprinkler installation

Power Cord 10ft cord 120V/15Amp



### **Finishes**

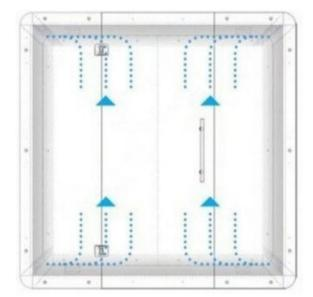
D-pull handle TFL surface CARB certified (zero/low formaldehyde emissions) Aluminum hardware painted

### Carpet

Shaw Commercial Philadelphia Ayers Hall II or equal Solution dyed polypropylene 28 oz, 10 gauge GreenGuard certified GLP8472 <450 NBS smoke

#### Floor Ceiling

Substructure-rated MDF on unitized steel base.











# Kubebooth Technical Data Sheet - Kteam 6

### Extendable

### Easy to Install

Size

Overall - W: 88" - D: 109" - H: 88" Inside - W: 80" - D: 108" - H: 80"

Weight 2400 lbs/1089 kg

### Glass

10mm clear tempered Ceramic painted borders Door - H: 88" x W: 36" Rear Panels - H: 88" x W: 44" Front Side Panels - H: 88" x W: 26"

**Reversible Door** 

Fully interchangeable left or right opening

fan)

Worktop

White or Black laminate wood worktop D Shape

Felt Interior sound absorption panels 60% recyclable

**Options** Seismic bracing One touch LCD control panel LCD TV mount bracing White glass board - W: 34" x L: 30" Personalized company branding

Ethernet ports Bluetooth speaker Frosted film glass External fire extinguisher unit Smart lock Occupancy lights



### Moveable

Acoustics NIC rating of 36 dB certified Noise cancellation technology

**Air Exchange** 100 complete air changes per hour

Data Center UL approved 1 USB A port, 1 USB C port 2 Simplex outlets Motion detector (controls light &

## Plug & Play

Mobility Kit Includes casters with fasteners

Light 12V LED light bar with magnet 570mm/pcs super light bar, 3500K, 12VDC

### Sprinkler

Pre-engineered knockout hole for 3rd party sprinkler installation Power Cord 10ft cord 120V/15Amp

Wall Construction Galvanized steel frames Sound insulation in all cavities

### Finishes

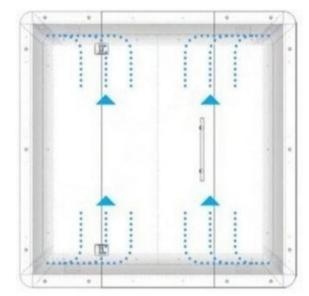
D-pull handle TFL surface CARB certified (zero/low formaldehyde emissions) Aluminum hardware painted

### Carpet

Shaw Commercial Philadelphia Ayers Hall II or equal Solution dyed polypropylene 28 oz, 10 gauge GreenGuard certified GLP8472 <450 NBS smoke

Floor Ceiling

Substructure-rated MDF on unitized steel base.





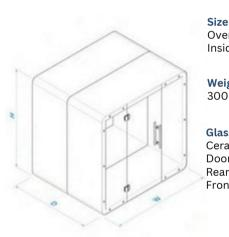




# Kubebooth Technical Data Sheet - Kteam 8

### Easy to Install

### Moveable



Wall Construction Galvanized steel frames Sound insulation in all cavities

#### Finishes

D-pull handle TFL surface CARB certified (zero/low formaldehyde emissions) Aluminum hardware painted

### Carpet

Shaw Commercial Philadelphia Ayers Hall II or equal Solution dyed polypropylene 28 oz, 10 gauge GreenGuard certified GLP8472 <450 NBS smoke

#### Floor Ceiling Substructure-rated MDF on unitized steel base.

Overall - W: 88" - D: 145" - H: 88" Inside - W: 80" - D: 144" - H: 80"

**Weight** 3000 lbs/1361 kg

**Glass** 10mm clear tempered Ceramic painted borders Door - H: 88" x W: 36" Rear Panels - H: 88" x W: 44" Front Side Panels - H: 88" x W: 26"

> Reversible Door Fully interchangeable left or right opening Worktop White or Black laminate wood worktop D Shape

### Felt

Interior sound absorption panels 60% recyclable

#### Options

Seismic bracing One touch LCD control panel LCD TV mount bracing White glass board - W: 34" x L: 30" Personalized company branding Ethernet ports Bluetooth speaker Frosted film glass External fire extinguisher unit Smart lock Occupancy lights



### Plug & Play

Acoustics NIC rating of 36 dB certified Noise cancellation technology

Air Exchange 100 complete air changes per hour

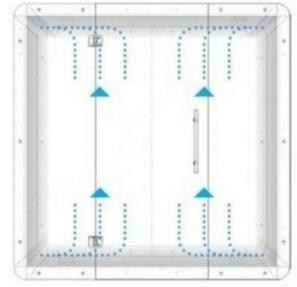
### Data Center UL approved 1 USB A port, 1 USB C port

1 USB A port, 1 USB C port 2 Simplex outlets Motion detector (controls light & fan) Mobility Kit Includes casters with fasteners

Light 12V LED light bar with magnet 570mm/pcs super light bar, 3500K, 12VDC

#### Sprinkler

Pre-engineered knockout hole for 3rd party sprinkler installation Power Cord 10ft cord 120V/15Amp







# Kubebooth Technical Data Sheet - KSelf*i* Floorless



Power Cord 10ft cord 120V/15Amp

Wall Construction Galvanized steel frames Sound insulation in all cavities

**Door Lock** Patch fit low noise- silent latch

Finishes TFL surface CARB certified (zero/low formaldehyde emissions) Aluminum hardware painted

## Easy to Install Plug

**Size** Overall - W: 44" - D: 37" - H: 88"

Inside - W: 36" - D: 36" - H: 84" Weight

750 lbs/340 kg

Glass

10mm clear tempered Door - H: 88" x W: 32" Rear Panel - H: 88" x W: 44" Front Side Panel - H: 88" x W: 12"

# Plug & Play

Acoustics Class A noise reduction

Air Exchange 100 complete air changes per hour

### Data Center

UL approved 1 USB A port, 1 USB C port 2 Simplex outlets Motion detector (controls light & fan)

Light 12V LED light bar with magnet 570mm/pcs super light bar, 3500K, 12VDC

### Sprinkler

Pre-engineered knockout hole for 3rd party sprinkler installation

### **Reversible Door**

Fully interchangeable left or right opening

#### Worktop

White or Black laminate wood worktop W: 20" x L: 12" Installed at an optimum height of 40"

Felt

Interior sound absorption panels 60% recyclable

### Options

Seismic bracing One touch LCD control panel LCD TV mount bracing White glass board - W: 34" x L: 30" Personalized company branding Ethernet ports Bluetooth speaker Frosted film glass External fire extinguisher unit

Occupancy lights



\*Air Flow Diagram





# **Kubebooth Technical Data** Sheet - KSelfi Plus Floorless



Power Cord 10ft cord 120V/15Amp

Wall Construction Galvanized steel frames Sound insulation in all cavities

#### Finishes

TFL surface CARB certified (zero/low formaldehyde emissions) Aluminum hardware painted

### Easy to Install

### **Plug & Play**

Size Overall - W: 56" - D: 48" - H: 88" Acoustics Class A noise reduction Inside - W: 48" - D: 47" - H: 84"

Air Exchange 100 complete air changes per hour

**Data Center** 

UL approved 1 USB A port, 1 USB C port, 2 Simplex outlets Motion detector (controls light & fan)

### Light

12V LED light bar with magnet 570mm/pcs super light bar, 3500K, 12VDC

#### Sprinkler

Pre-engineered knockout hole for 3rd party sprinkler installation

### **Door Lock**

Patch fit low noise- silent latch

### **Reversible Door**

Fully interchangeable left or right opening


#### Felt

Interior sound absorption panels 60% recyclable

### Options

Seismic bracing One touch LCD control panel LCD TV mount bracing White glass board - W: 34" x L: 30" Personalized company branding Ethernet ports Bluetooth speaker Frosted film glass External fire extinguisher unit Occupancy lights

### Note: For your safety and optimal performance, this pod must be securely drilled to the floor during installation.







# Kubebooth Technical Data Sheet - Kme Floorless



Wall Construction Galvanized steel frames Sound insulation in all cavities

Door Lock Patch fit low noise- silent latch Finishes

TFL surface CARB certified (zero/low formaldehyde emissions) Aluminum hardware painted

## Easy to Install

Size Overall - W: 88" - D: 37" - H: 88" Inside - W: 80" - D: 36" - H: 84"

**Weight** 1100 lbs/500 kg

### Glass

10mm clear tempered Door - H: 88" x W: 36" Rear Panel - H: 88" x W: 44" Front Side Panels - H: 88" x W: 26" Plug & Play

Acoustics Class A noise reduction

**Air Exchange** 100 complete air changes per hour

Data Center UL approved 1 USB A port, 1 USB C port 2 Simplex outlets Motion detector (controls light & fan) Light 12V LED light bar with magnet 570mm/pcs super light bar, 3500K, 12VDC

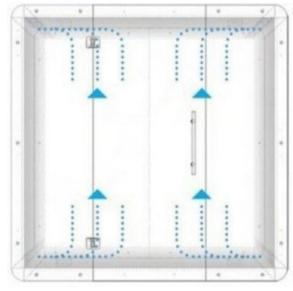
**Sprinkler** Pre-engineered knockout hole for 3rd party sprinkler installation

Power Cord 10ft cord 120V/15Amp

**Reversible Door** Fully interchangeable left or right opening

Felt Interior sound absorption panels 60% recyclable

Options Seismic bracing One touch LCD control panel LCD TV mount bracing White glass board - W: 34" x L: 30" Personalized company branding Ethernet ports Bluetooth speaker Frosted film glass External fire extinguisher unit Occupancy lights



Note: This privacy pod requires drilling to the floor as part of standard installation to ensure structural stability and user safety.





# **Kubebooth Technical Data Sheet - Kme Plus Floorless**



Easy to Install

Size Overall - W: 88" - D: 48" - H: 88" Inside - W: 80" - D: 47" - H: 84"

Weight 1150 lbs/527 kg

### Glass

10mm clear tempered Door - H: 88" x W: 36" Rear Panel - H: 88" x W: 44" Front Side Panels - H: 88" x W: 26"

Acoustics Class A noise reduction

**Air Exchange** 100 complete air changes per hour

### Data Center

UL approved 1 USB A port, 1 USB C port 2 Simplex outlets Motion detector (controls light & fan)

### Light

12V LED light bar with magnet 570mm/pcs super light bar, 3500K, 12VDC

### Sprinkler

Pre-engineered knockout hole for 3rd party sprinkler installation

**Power Cord** 10ft cord 120V/15Amp

Wall Construction Galvanized steel frames Sound insulation in all cavities

Door Lock Patch fit low noise- silent latch Finishes

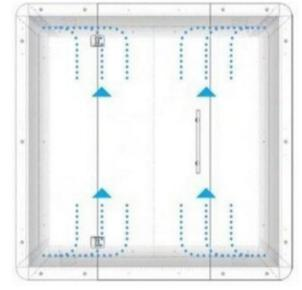
TFL surface CARB certified (zero/low formaldehyde emissions) Aluminum hardware painted

**Reversible Door** Fully interchangeable left or right opening

Felt Interior sound absorption panels 60% recyclable

Options Seismic bracing

One touch LCD control panel LCD TV mount bracing White glass board - W: 34" x L: 30" Personalized company branding Ethernet ports Bluetooth speaker Frosted film glass External fire extinguisher unit Occupancy lights



Note: This privacy pod requires drilling to the floor as part of standard installation to ensure structural stability and user safety.





# Kubebooth Technical Data Sheet - Kwe Floorless

### Extendable

### Easy to Install

Size

Overall - W: 88" - D: 37" - H: 88" Inside - W: 80" - D: 36" - H: 84"

**Weight** 1100 lbs/500 kg

### Glass

10mm clear tempered Door - H: 88" x W: 36" Rear Panels - H: 88" x W: 44" Front Side Panels - H: 88" x W: 26"

### **Reversible Door**

Fully interchangeable left or right opening Worktop White or Black laminate wood worktop D shape L: 24" x W:24" Installed at an optimum height of 28"

Acoustics Class A noise reduction

UL approved 1 USB A port,

100 complete air changes per hour

Air Exchange

**Data Center** 

1 USB C port

2 Simplex outlets

Motion detector (controls light & fan)

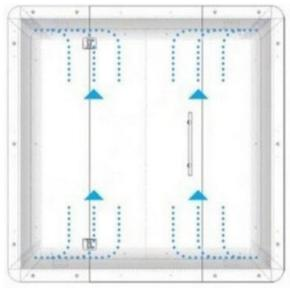
#### Felt

Interior sound absorption panels 60% recyclable **Options** Seismic bracing One touch LCD control panel LCD TV mount bracing White glass board - W: 34" x L: 30" Personalized company branding Ethernet ports Bluetooth speaker Frosted film glass External fire extinguisher unit Door lock Occupancy lights



Light 12V LED light bar with magnet 570mm/pcs super light bar, 3500K, 12VDC

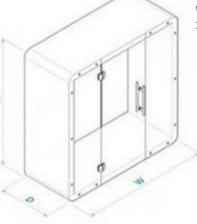
Sprinkler Pre-engineered knockout hole for 3rd party sprinkler installation Power Cord 10ft cord 120V/15Amp



\*Air Flow Diagram

Note: This meeting pod must be drilled to the floor to maintain structural integrity and ensure user safety.

F in 🔂 🕟 | www.kubebooth.com | +1 (855) 916-5997, +1 (647) 932-3997 | 40 Penn Drive, Toronto, Ontario, M9L 2A9



**Door Lock** Patch fit low noise- silent latch

#### Wall Construction Galvanized steel frames Sound insulation in all cavities

### Finishes

TFL surface CARB certified (zero/low formaldehyde emissions) Aluminum hardware painted





# Kubebooth Technical Data Sheet - Kwe Plus Floorless

### Extendable

### Easy to Install

**Size** Overall - W: 88" - D: 48" - H: 88" Inside - W: 80" - D: 47" - H: 84"

Weight 1150 lbs/527 kg

### Glass

10mm clear tempered Door - H: 88" x W: 36" Rear Panels - H: 88" x W: 44" Front Side Panels - H: 88" x W: 26"

# **Reversible Door** Fully interchangeable left or right opening

Worktop White or Black laminate wood worktop D shape L: 31" x W:24" Installed at an optimum height of 28"

Options Seismic bracing One touch LCD control panel LCD TV mount bracing White glass board - W: 34" x L: 30" Personalized company branding Ethernet ports Bluetooth speaker Frosted film glass External fire extinguisher unit Door lock Occupancy lights



### Plug & Play

Acoustics Class A noise reduction

Air Exchange 100 complete air changes per hour

Data Center

UL approved 1 USB A port, 1 USB C port 2 Simplex outlets Motion detector (controls light & fan) Light 12V LED light bar with magnet 570mm/pcs super light bar, 3500K, 12VDC

Sprinkler Pre-engineered knockout hole for 3rd party sprinkler installation Power Cord 10ft cord 120V/15Amp

**Door Lock** Patch fit low noise- silent latch

Wall Construction Galvanized steel frames Sound insulation in all cavities Felt Interior sound absorption panels 60% recyclable Finishes

TFL surface CARB certified (zero/low formaldehyde emissions) Aluminum hardware painted

fin 😇

# Note: This meeting pod must be drilled to the floor to maintain structural integrity and ensure user safety.





# **Kubebooth Technical Data** Sheet - Kteam 4 Floorless

### **Extendable**

### **Easy to Install**

Size Overall - W: 88" - D: 73" - H: 88" Inside - W: 80" - D: 72" - H: 84"

Door - H: 88" x W: 36" Rear Panels - H: 88" x W: 44" Front Side Panels - H: 88" x W: 26"

> Reversible Door Fully interchangeable left or right opening

### Worktop

White or Black Laminate wood D shape worktop L: 45" x W: 24" Installed at an optimum height of 28"

### Options

Seismic bracing One touch LCD control panel LCD TV mount bracing White glass board - W: 34" x L: 30" Personalized company branding Ethernet ports Bluetooth speaker Frosted film glass External fire extinguisher unit Door lock Occupancy lights



### **Plug & Play**

Acoustics Class A noise reduction

Air Exchange 100 complete air changes per hour

**Data Center UL** approved 1 USB A port, 1 USB C port 2 Simplex outlets Motion detector (controls light & fan)

Light 12V LED light bar with magnet 570mm/pcs super light bar, 3500K, 12VDC

### Sprinkler

Pre-engineered knockout hole for 3rd party sprinkler installation

Power Cord 10ft cord 120V/15Amp

Wall Construction Galvanized steel frames Sound insulation in all cavities Finishes

TFL surface CARB certified (zero/low formaldehyde emissions) Aluminum hardware painted

Felt Interior sound absorption panels 60% recyclable

**Door Lock** Patch fit low noise- silent latch \*Air Flow Diagram

Note: This collaborative pod requires drilling to the floor during installation to ensure stability and safety for multiple users.







# **Kubebooth Technical Data** Sheet - Kteam 6 Floorless

### **Extendable**

### **Easy to Install**

Size Overall - W: 88" - D: 109" - H: 88" Inside - W: 80" - D: 108" - H: 84"

Weight 2100 lbs/953 kg

### Glass

10mm clear tempered Door - H: 88" x W: 36" Rear Panels - H: 88" x W: 44" Front Side Panels - H: 88" x W: 26"

### Worktop

Black or White Laminate wood D shape worktop

#### Felt

Interior sound absorption panels 60% recyclable

### Options

Seismic bracing One touch LCD control panel LCD TV mount bracing White glass board - W: 34" x L: 30" Personalized company branding Ethernet ports Bluetooth speaker Frosted film glass External fire extinguisher unit Door lock



### **Plug & Play**

Acoustics Class A noise reduction

**Data Center** 

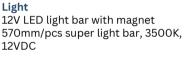
**UL** approved

2 Simplex outlets

Air Exchange 100 complete air changes per hour

Sprinkler 1 USB A port, 1 USB C port

10ft cord 120V/15Amp Motion detector (controls light & fan)



## Pre-engineered knockout hole for 3rd party sprinkler installation

Power Cord

Wall Construction Galvanized steel frames Sound insulation in all cavities

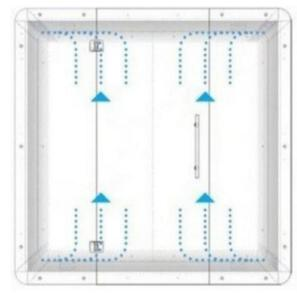
#### Finishes

TFL surface CARB certified (zero/low formaldehyde emissions) Aluminum hardware painted

Door Lock Patch fit low noise-silent latch

**Reversible Door** Fully interchangeable left or right opening

Occupancy lights



\*Air Flow Diagram

### Note: This collaborative pod requires drilling to the floor during installation to ensure stability and safety for multiple users.





# **Kubebooth Technical Data** Sheet - Kteam 8 Floorless

### **Easy to Install**

### **Plug & Play**

Size Overall - W: 88" - D: 145" - H: 88" Inside - W: 80" - D: 144" - H: 84"

Weight 2600 lbs/1180 kg

### Glass

10mm clear tempered Door - H: 88" x W: 36" Rear Panels - H: 88" x W: 44" Front Side Panels - H: 88" x W: 26"

### **Reversible Door**

Fully interchangeable left or right opening

Worktop Black or White laminate wood D shape worktop

Felt Interior sound absorption panels 60% recyclable Options Seismic bracing One touch LCD control panel LCD TV mount bracing White glass board - W: 34" x L: 30" Personalized company branding Ethernet ports

Bluetooth speaker Frosted film glass External fire extinguisher unit Door lock Occupancy lights



Light

Acoustics Class A noise reduction

1 USB A port, 1 USB C port

Motion detector (controls light & fan)

Air Exchange

**Data Center** 

**UL** approved

2 Simplex outlets

570mm/pcs super light bar, 3500K, 12VDC 100 complete air changes per hour

Sprinkler Pre-engineered knockout hole for 3rd

party sprinkler installation

12V LED light bar with magnet

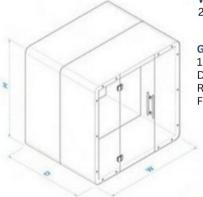
Power Cord 10ft cord 120V/15Amp

Note: This collaborative pod requires drilling to the floor during installation to ensure stability and safety for multiple users.

\*Air Flow Diagram



www.kubebooth.com | +1 (855) 916-5997, +1 (647) 932-3997 | 40 Penn Drive, Toronto, Ontario, M9L 2A9



Wall Construction Galvanized steel frames Sound insulation in all cavities **Finishes** 

TFL surface CARB certified (zero/low formaldehyde emissions) Aluminum hardware painted

Door Lock Patch fit low noise- silent latch